## Embroider First, Sew Second!

- Pick and fit your pattern
- Plan embroidery designs to fit pattern pieces
- Pick your best hoop
- Prep fabric with stabilizer
- Position design on fabric section
- Proceed to stitch embroidery
- Place pattern over embroidery and cut
- Proceed to sew






Featured on Stitching Sewcial Brother blog



















Featured on It's Sew Easy TV







Featured on Stitching Sewcial Brother blog















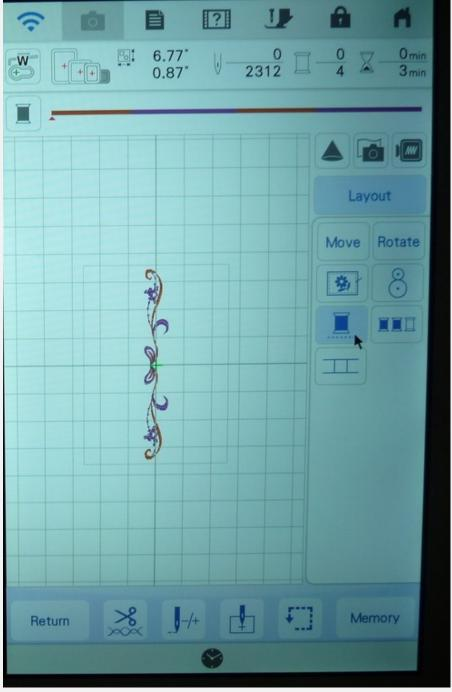






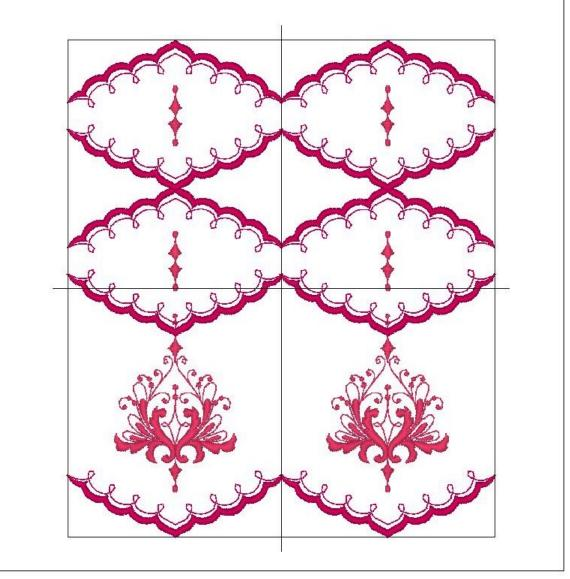




















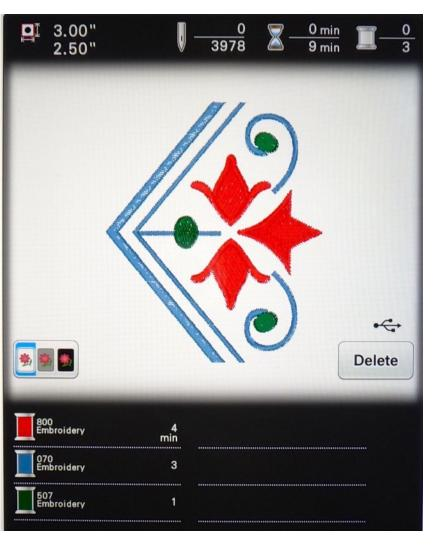


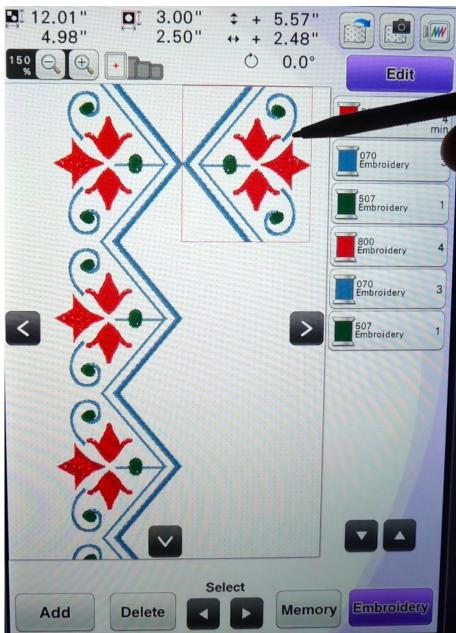



Hoop size 9.5 X 14





Hoop size 5 X 7














Questions?
Connect with
me at
letsgosew.com!

